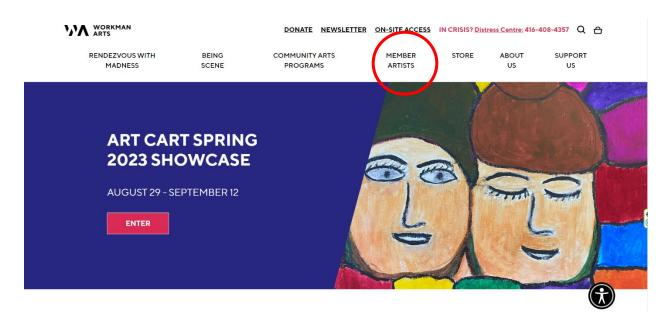
- 1. Go to https://workmanarts.com/
- 2. Navigate to Member Artists

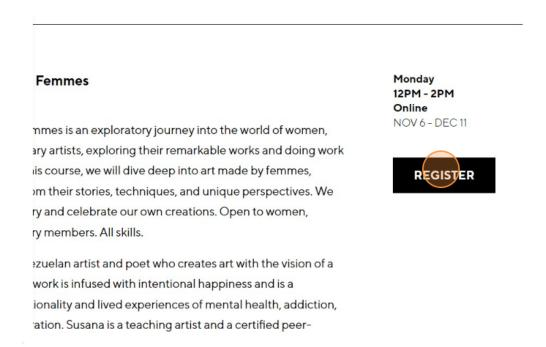


3. Click "EDUCATION PROGRAM"

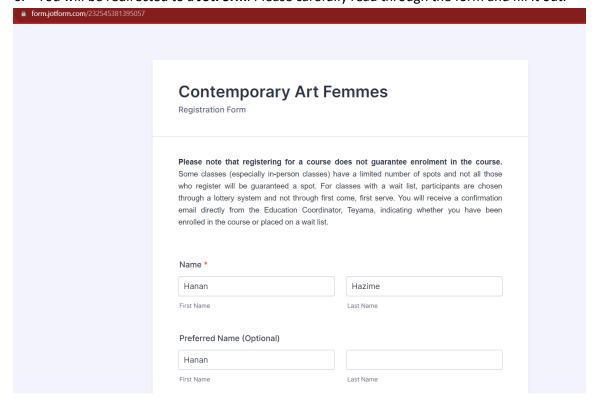


4. Scroll down to see the list of courses and read the course descriptions.

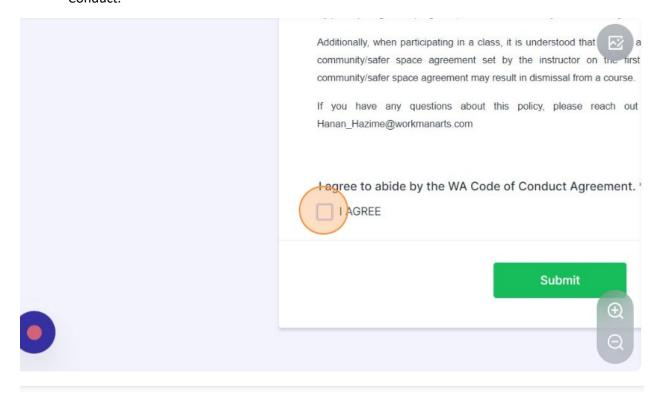
5. To register for a course, click on the **REGISTER** button which is located to the right of each course description and underneath the course date/time/location.



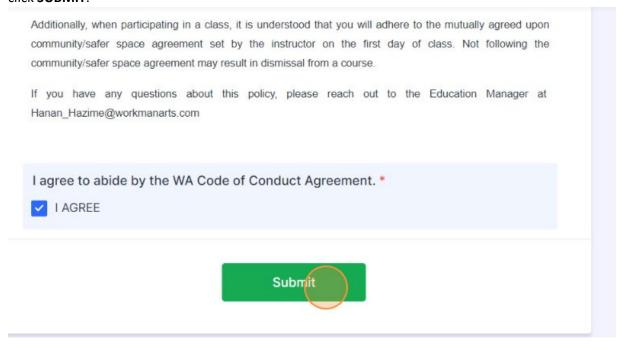
6. You will be redirected to a **JotForm**. Please carefully read through the form and fill it out.



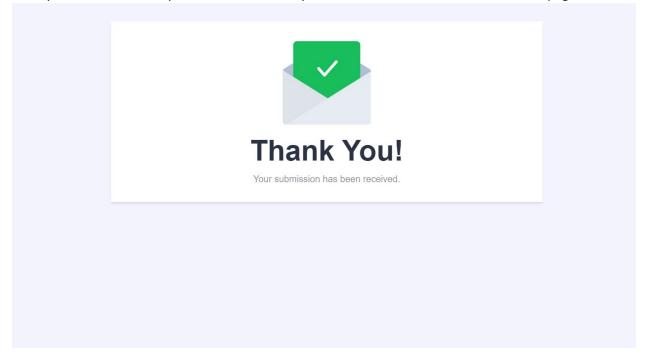
7. Make sure to review the WA Code of Conduct and click "I AGREE" to agree to the Code of Conduct.



8. Proofread the form to make sure all your information is correct. When you are ready to submit, click **SUBMIT**.



9. Once you have successfully submitted the form, you will be redirected to the THANK YOU page.



10. You are now registered for the course. WA staff will email directly to let you know whether you are enrolled in the course or placed on a wait list.